Grow, Learn, Believe, Achieve



MILFORD SCHOOL

Termly Expectations

EYFS - Year 2

	Milford School Termly Expectations – Early Years			
Reading		Writing	Numbers	
	Hears and says all sounds in cvc words	Can write name	Count objects and actions to at least 10	
Autumn	Secure with key words up to set 5	Writes initial sounds of words	Count back from 10 to 0	
	Continues a rhyming string	Ascribe meaning to marks	Recognise numerals 0 – 10	
	Name half the letters of the alphabet	Holds pencil static tripod (3 rd stage)	Uses language more and fewer to compare One more and one less with numbers 1- 9	
	Secure at Phase 2 letters and sounds		Can find the total of two groups by counting all of them	
			Record using marks	
	Can blend sounds in cyc words	Link sounds to letters as they write simple cvc words	Solve problems by sharing In practical activities use language involved in	
Spring	Secure with key words to set 12	Write independently during play	adding and subtracting	
	Can name all letters of the alphabet	Write labels and captions	Write the numbers 0 – 10 Count back from 20 – 0	
	Know that information can be retrieved from books		Solve problems by doubling	

	Secure with Phase 3	Use phonic knowledge to write words in ways that	Count reliably to 20
	Can decode regular words using their phonic knowledge	match their spoken sound Write simple sentences which can be read by themselves and others	Order numbers from 0 – 20
_	Read and understand simple sentences	themselves and others	Recognise which number is one more and one less
Summer	Secure with key words to set 17	Write some irregular common words	Add and subtract two single digit numbers and count on and back to find the answer
	Know that capital letters and full stops demarcate a sentence		Solve problems by doubling, halving and sharing
	Secure reading red band books		
Early Learning Goal	Children read and understand simple sentences. They use phonic knowledge to decode regular words and read them aloud accurately. They also read some common irregular words. They demonstrate understanding when talking with others about what they have read.	Children use their phonic knowledge to write words in ways which match their spoken sounds. They also write some irregular common words. They write simple sentences which can be read by themselves and others. Some words are spelt correctly and others are phonetically plausible.	Children count reliably with numbers from one to 20, place them in order and say which number is one more or one less than a given number. Using quantities and objects, they add and subtract two single-digit numbers and count on or back to find the answer. They solve problems, including doubling, halving and sharing.

End of Autumn term expectations for English - Year 1

Writing

By the end of Year 1 we aim for your child to be a creative writer who can write a series of sentences independently.

Vocabulary, Grammar and punctuation. (Organisation and purpose)

- Leave spaces between words.
- Recognise full stops and capital letters.
- Use full stops and capital letters in writing.
- Use topic related words.





Composition

- Compose sentences orally before writing them.
- Use a sentence structure by chaining clauses together.
- Use adjectives to make work more interesting (Blue sky, sparkly diamond).
- Produce ideas related to a range of high quality texts.

Transcription (Spelling and Handwriting)

- Begin to correctly spell high frequency words.
- Segment and spell words containing adjacent consonants. (e.g boost, burnt).
- Write letters using the correct sequence of movements.
- Most letters are clearly shaped.
- Most letters are correctly orientated.

Reading

By the end of Year 1 we aim for your child to enjoy reading, read simple texts independently and be able to discuss what they have read.

Word reading

- Recall phoneme/grapheme correspondences. (Sound /letter).
- Read common words by sight e.g. their, called, asked, could etc.
- Recognise common graphemes and common alternative pronunciations.
- Read phonically decodable two and three syllable words
- Begin to read with phrasing and fluency to support meaning.



- Understand and use the correct terms when sharing a text; book, cover, beginning, end, page, word, letter, line.
- Recall the main points in a shared text.
- Use story structure when retelling a story.
- Listen to familiar texts and identify likes and dislikes.
- Read non-fiction texts and identify the differences between fiction and non-fiction.

End of Spring term expectations for English – Year 1

Writing

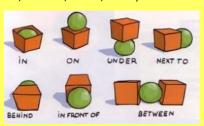
By the end of Year 1 your child is expected to be a creative writer who can write a series of sentences independently.

Reading

By the end of Year 1 it is expected that your child will enjoy reading, read simple texts independently and be able to discuss what they have read.

Vocabulary, Grammar and punctuation. (Organisation and purpose)

- Use adjectives to make work more interesting (Blue sky, sparkly diamond).
- Introduce prepositions (inside, outside, towards, across, under).
- Use question marks.
- Use 'and' to link ideas.
- Choose appropriate vocabulary linked to subject matter.
- Use capital letters for common nouns.



Composition

- Write meaningful words and phrases expressing ideas.
- Start to use story openers (Once upon a time, one sunny day).
- Have some indication of purpose e.g. message, story, label.
- Story writing follows a simple structure. (3 part beginning, middle and end).

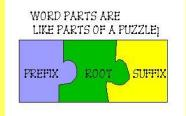
Transcription (Spelling and Handwriting)

- Write the correct grapheme for a given sound.
- Use diagraphs, trigraphs and split diagraphs when spelling new words. (ai, igh, a-e)
- Spell the days of the week.
- Begin to add –ed,-ing,-er, est independently.
- Use the prefix 'un' (<u>un</u>happy, <u>un</u>pack)



Word reading

- Read words with contractions e.g. I'm or we'll
- Read words with simple suffixes such as 's', 'es' and 'ing' e.g. fish, fishes and fishing
- Recognise punctuation when reading. (Capital letters, full stops, question marks, exclamation marks).
- Self-correct inaccurate reading.



- Select a book for personal reading and explain choice.
- Recall information from the text and highlight parts that are of interest.
- Compare stories and make predictions (e.g. What usually happens to the bad characters?).
- Answer basic questions about a text (Who? What? Where? How?).
- Recognise how the text is organised. (Front cover, contents page).



End of Summer term expectations for English – Year 1

to discuss what they have read.

Writing

By the end of Year 1 your child is expected to be a creative writer who can write a series of sentences independently.

Word reading

- Quickly recall phoneme grapheme correspondences (sound letter links).
- Use knowledge of phonics (sound letter links) to read unknown words.
- Read common words by sight e.g. their, called, asked, could etc.
- Read words with contractions e.g. I'm or we'll.
- Read words with simple suffixes such as 's', 'es' and 'ing' e.g. fish, fishes and fishing.
- Read simple texts with confidence and fluency.
- Recognise capital letters, full stops, question marks, exclamation marks and ellipsis (....).
- Begin to use punctuation cues to aid pace and intonation e.g. pauses at full stops, use voices for speaking characters.

Reading

By the end of Year 1 it is expected that your child will enjoy reading, read simple texts independently and be able

• Re-read if reading does not make sense and self-correct.

Vocabulary, Grammar and punctuation. (Organisation and purpose)

- Write sentences with clear spaces between words.
- Join ideas together using words such as and, but, with, so etc.
- Begin to punctuate sentences using:
 - Capital letters
 - Full stops
 - Questions marks
 - Exclamation marks
- Use capital letters for names and I.
- Read what they have written and check that it makes sense.

Composition

- Write a sequence of sentences to form a short story.
- Write a sequence of informative sentences to present facts.

Transcription (Spelling and Handwriting)

- Name all letters of the alphabet.
- Use knowledge of sound letter links to write words.
- Spell all days of the week.
- Spell key words such as was, you, are etc.
- Use simple suffixes including 'ing', 'ed' and 'er'
- e.g. playing, played and player.
- Use regular plural such as 's' and 'es.'
- e.g. dog, dogs or wish, wishes.
- Use the prefix 'un'
- e.g. unkind, untie etc.
- Correctly form all lower case letters using cursive script (starting and finishing in the right place).
- Correctly form all capital letters.

- Enjoy reading.
- Know the difference between fiction and non-fiction text.
- Discuss poems, stories and non-fiction texts and explain their understanding of them.
- Relate reading to their own experiences.
- Retell familiar stories e.g. fairy tales or a series of events.
- Identify and join in with predictable or repetitive phrases.
- Talk about simple word meanings.
- Make simple inferences on the basis of what has been said or done.
- e.g. 'What does this tell us about the character?".
- Predict what might happen on the basis on what has been read.
- e.g. "What might the story be about and what makes you think that?".





End of Autumn term expectations for Maths - Year 1

Number

Number and place value

- Say numbers up to 20, both forwards and backwards from any given number
- Say a number 1 more or less for numbers up to at least 20
- Represent numbers up to at least 20 using objects and pictorial aids such as a number line
- Count, read and write numbers up to 20
- Read and write numbers in words from 0 to 5
- Count in multiples of 2s up to 20
- Understand the language of equal to, more than, less than, fewer, most and least

Addition and subtraction

- Read number sentences that use +, and =
- Be able to derive bonds and subtraction facts to at least 10
- Add and subtract single digit numbers
- Solve simple addition and subtraction using objects or pictorial aids

Multiplication and division

Fractions

• Identify, name and find a half of an object or shape



Measurement

- Directly compare length, height and use language such as long, longer, longest etc.
- Measure and begin to record lengths and heights using non-standard units
- Sequence events in chronological order using appropriate language (e.g. morning, afternoon, evening)
- Recognise and use language relating to days of the week and years
- Tell o'clock time
- Know the values of coins less up to at least 10 pence

Geometry

Properties of Shape

Recognise and name common 2d and 3d shapes

Position and Direction

- Follow and give instructions involving position, direction and movement
- Distinguish between left and right

End of Spring term expectations for Maths – Year 1		
Number	Measurement	
 Say numbers up to 50, both forwards and backwards from any given number Say a number 1 more or less for numbers up to at least 50 Represent numbers up to at least 50 using objects and pictorial aids such as a number line Count, read and write numbers up to 50 Read and write numbers in words from 0 to 12 Count in multiples of 2s and 10s Begin to use the language of equal to, more than, less than, fewer, most and least 	 Compare mass/weight and capacity using language such as heavy, light, full, empty etc. Measure and begin to record mass/weight, capacity and volume Sequence events in chronological order using appropriate language (e.g. first, next, then) Recognise and use language relating to months Tell o'clock and half past times Know the value of coins up to at least £2.00 	
	Geometry	
 Addition and subtraction Read and begin to write number sentences that use +, - and = Begin to use bonds and subtraction facts up to at least 10 and derive bonds and subtraction facts to 20 Add and subtract numbers up to 20 e.g. a single digit from a 2 digit less than 20 	Properties of Shape ■ Recognise and name common 2d and 3d shapes	
 Solve simple addition, subtraction and missing number problems (e.g. 11 = □ - 9) using objects or pictorial aids 	Position and Direction Describe position, direction and movement e.g. left, right, forwards, backwards	
 Multiplication and division Represent multiplication and division using objects, pictorial aids and arrays 		
5+5+5=15 3x5=15 •••••••••		

Fractions

Identi

Identify, name and find a half of an object shape or quantity Identify, name and find a quarter of an object or shape

End of term expectations for Maths – Year 1 Summer Term			
Number	Measurement		
 Number and place value Say numbers up to 100, both forwards and backwards from any given number Say a number 1 more or less and 10 more or less Represent numbers using objects and pictorial aids such as a number line Count, read and write numbers to 100 Read and write numbers in words from 0 to 20 Count in multiples of 2s, 5s and 10s e.g. 2, 4, 6, 8 and so on Understand and use the language of equal to, more than, less than, fewer, most and least Addition and subtraction Read and write number sentences that use +, - and = Use bonds and subtraction facts to 20 e.g. 20 + 0 = 20, 19 + 1 = 20, 18 + 2 = 20 or 20 - 7 = 13, 20 - 6 = 14 Add and subtract numbers up to 20 Solve simple addition, subtraction and missing number problems (e.g. 11 = □ - 9) using objects or pictorial aids Multiplication and division Solve simple multiplication and division problems using objects, pictorial aids and arrays e.g. There were 2 elephants, they both ate 6 bananas. How many bananas were eaten altogether? Fractions Identify, name and find a half or quarter of an object, shape or quantity 	 Compare length, height, mass/weight and capacity using language such as long, longer, longest, heavy, light, full, empty etc. Measure and begin to record lengths, heights, mass/weight, time, capacity and volume Sequence events in chronological order using appropriate language (e.g. first, next, then or morning, afternoon, evening or yesterday, tomorrow) Recognise and use language relating to days of the week, months and years Tell o'clock and half past times Know the value of coins and notes Geometry Properties of Shape Recognise and name common 2d and 3d shapes 2d shapes such as rectangles and circles 3d shapes such as cuboids, pyramids and spheres Position and Direction Describe position, direction and movement e.g. whole, half and quarter turns 		

End of Autumn term expectations for English – Year 2

Writing

By the end of Year 2 your child is expected to be a confident independent writer, who is able to write at length for a range of purposes.

Reading

By the end of Year 2 it is expected that your child will read fluently and independently. They will be able to answer key questions about what they have read.

Vocabulary, Grammar and punctuation. (Organisation and purpose)

- Various types of sentence can be written e.g. statement, question and command.
- Writing will use expanded noun phrases to add description (e.g. the dark spooky woods)
- A wider range of punctuation will be used correctly.
 (Full stops, capital letters, question marks, exclamation marks).

Word reading

adverb

noun

pronoun

adjective

vowel

consonant

- Use phonemes to help read unfamiliar texts (digraphs, trigraphs and split diagraphs).
- Reading is accurate by blending the sounds in words that contain the common graphemes and alternative sounds for graphemes.
- Expression is used when reading.
- A wider range of tricky words can be read.



all ar			aske		
be .		called		come	
coul	d	do	- 1	дo	

Composition

- A narrative with some detail of character, setting and plot can be created.
- Simple additions and corrections are able to be made to a narrative to make it even better.

Transcription (Spelling and Handwriting)

- Common phonically decodable two and three syllable words are able to be spelt correctly.
- Handwriting shows that upper and lower case letters not mixed within words.
- Use simple suffixes including 'ing', 'ed' and 'er' e.g. playing, played and player.
- Use regular plural such as 's' and 'es.' e.g. dog, dogs or wish, wishes.
- Correctly form all lower case letters using cursive script.

- Comments on plot, setting and characters in familiar and unfamiliar stories are able to be made.
- Events within a book can be understood and sequenced.
- Greater independence is shown when predicting what may happen next within a story.
- Relate content to own experience and knowledge.
- Identify and discuss how texts are organised.
- Begin to identify a range of punctuation.



End of Spring term expectations for English – Year 2

Writing

By the end of Year 2 your child is expected to be a confident independent writer, who is able to write at length for a range of purposes.

Reading

By the end of Year 2 it is expected that your child will read fluently and independently. They will be able to answer key questions about what they have read.

Vocabulary, Grammar and punctuation. (Organisation and purpose)

- Use a wide range of sentence openings.
- Understand adverbs and using them in various forms of writing.
- Write using subordination (when, if, that, because) to join sentences together.
- Use past and present tense.
- Use varied and interesting vocabulary. (adjectives, alliteration, similes)
- Use story language. (e.g. suddenly)

Composition

- Recognise character features and describe a character with simple detail.
- Show clear links in writing between events and ideas.
- Show personal viewpoint by comments or questions about events.

Transcription (Spelling and Handwriting)

- Common exception ("tricky") words spelt accurately
- Add suffixes to nouns (e.g. add –er, -est; plurals es, changing y to ies)
- Spell the days of the week and months of the year are accurately (including use of capital letters)

Word reading

- Read a wider range of high frequency words.
- Read with phrasing and fluency, taking note of punctuation to keep track of longer sentences.
- Apply knowledge of graphemes with alternative pronunciations when reading texts.
- Self-correct when reading does not make sense.



- Show an understanding of text by commenting on main events and characters.
- Locate key vocabulary and specific information in the text to answer questions.
- Use contents and index to help retrieve information.
- Make predictions by using experience of reading a range of texts.
- Use a range of clues from the text to express simple opinions.



End of Summer term expectations for English – Year 2

Writing

By the end of Year 2 your child is expected to be a confident independent writer, who is able to write at length for a range of purposes.

Vocabulary, Grammar and punctuation. (Organisation and purpose)

- Write different kinds of sentence: statement, question, exclamation, command.
- Use expanded noun phrases to add description and specification. (e.g. the dark spooky woods)
- Use a wider range of sentence openings (e.g. adverbs)
- Write using subordination (when, if, that, because).
- Use and understand present tense and past tense.
- Consistent use of a wider range of punctuation: capital letters, full stops, questions marks, exclamation marks and commas in a list.



Composition

- Create a narrative with some detail of character, setting and plot.
- Use organisational features of non-fiction text (titles, sub headings, illustrations and captions)
- Express their own viewpoint by simple comments or actions.
- Make simple additions and corrections to their writing.

Transcription (Spelling and Handwriting)

- Accurately spell common phonically decodable two and three syllable words
- Add suffixes to nouns (e.g. add –er, -est; plurals es, changing y to ies)
- Common exception ("tricky") words spelt accurately
- Correctly use an apostrophe for omission of letters (wasn't didn't it's).
- Spell the days of the week and months of the year are accurately (including use of capital letters)
- Clear letter formation, with ascenders and descenders distinguished,...
- Upper and lower case letters not mixed within words

Reading

By the end of Year 2 it is expected that your child will read fluently and independently. They will be able to answer key questions about what they have read.

Word reading

- Read at a fluent pace, taking note of punctuation.
- Read accurately by blending the sounds in words that contain the common graphemes and alternative sounds for graphemes
- Use expression when reading.
- Read accurately more complex words of two or more syllables (e.g. downstream, hideaway, comfortable)
- Read a wider range of exception (tricky) words.
- Read words containing common suffixes.
- Check the text makes sense and self-correct inaccurate reading.

- Comment on plot, setting and characters in familiar and unfamiliar stories.
- Discuss the meanings of words, linking new meanings to known vocabulary.
- Demonstrate understanding by sequencing events in books
- Look through a variety of books with growing independence to predict story development
- Make inferences on the basis of what is being said and done
- Identify words and phrases chosen for effect on the reader
- Discuss their favourite words and phrases
- Recognise simple recurring literary language in stories and poetry
- Locate key vocabulary and information in fiction texts to find answers to simple questions
- Find information in non-fiction, making full use of non-fiction layout



End of Autumn term expectations for Maths - Year 2

Number

Number and place value

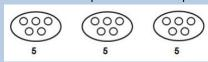
- Begin to understand the place value of each digit, use this to order numbers to at least 100
- Recognise sequences of number including odd and even numbers and continue a number sequence that increases or decreases in regular steps
- Count sets of objects reliably including grouping objects in 10s, 2s and 5s

Addition and subtraction

- Recognise subtraction is the inverse of addition
- Begin to understand subtraction as 'difference' and use a number line to record
- Know by heart all addition and subtraction facts for each number to 10
- Use mental calculation strategies to solve simple problems using addition and subtraction involving money and measures
- Identify doubles and halves of numbers up to 20
- Recognise coins to 50p and choose coins to make amounts up to 50p
- Use the symbols + and = to record number sentences

Multiplication and division

• Begin to understand the operation of multiplication as repeated addition



• Begin to understand division as repeated subtraction or sharing

Fractions

- Begin to use halves and quarters in practical situations e.g. sharing sweets between four and getting a quarter each
- Relate the concept of half of a small quantity to the concept of half of a shape e.g. shade one half or one quarter of a given shape



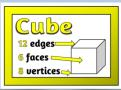
- Begin to use standard units to measure and compare quantities and objects
- Tell the time using hours, half-hour and quarter-hours



Geometry

Properties of Shape

- Identify 2D and 3D shapes from pictures
- Make and talk about shapes referring to features and properties, such as edges, faces etc.



• Sort 2D and 3D shapes according to a single criterion

Position and Direction

- Follow and give instructions involving position, direction and movement
- Distinguish between left and right

Statistics

- Understand vocabulary relating to handling data, such as sort, group, set, list, table, most common, most popular
- Organise and classify data using simple lists and tables
- Enter data on to a simple computer database
- Communicate their findings, using simple lists, tables, pictograms and block graphs

Vehicles on the road	Number of vehicles
Car	JHT
Bike	III
Lorry	II .
Bus	IIII
Motorbike	ll l





Respond to questions about the data they have presented

End of Spring term expectations for Maths - Year 2

Number

Number and place value


- Count, read, write and order accurately to at least 100
- Explain what each digit represents in any 2 digit number
- Describe and extend simple number sequences (including odd and even numbers)

Addition and subtraction

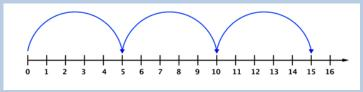
- Use place value to derive facts such as 30 + 70 = 100
- Know by heart facts for the 2x and 10x tables
- Use mental strategies to solve simple problems using +/-, doubling and halving, explaining methods and reasoning orally
- Add or subtract mentally a multiple of 10 to/from a 2 digit number
- Choose the appropriate operation when solving addition and subtraction problems
- Recognise all coins and choose coins to make amounts up to £1
- Recognise equivalent amounts of money
- Record mental calculations as number sentences using + x ÷ and = symbols

Multiplication and division

- Understand the operation of multiplication as repeated addition
- Begin to see multiplication as an array and represent on a number line



5 + 5 + 5 =



- Understand division as repeated subtraction or sharing
- Understand halving as a way of 'undoing' doubling

Fractions

• Begin to understand and use unit fractions such as ½ ¼ 1/3 of shapes

Measurement

- Begin to make sensible estimates in relation to familiar units
- Read scales to the nearest labelled division








Order events using a timeline

Geometry

Properties of Shape

- Recognise right angles in 2D shapes
- Understand that the properties of shapes remain the same regardless of size and orientation

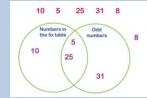


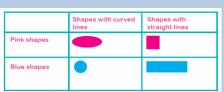
Position and Direction

 Recognise and explain that a shape stays the same even when it is held up in different orientations

Statistics

- Collect and sort data to test a simple hypothesis
- Sort objects and classify them using more than one criterion





- Interpret data presented in simple lists, tables, pictograms or block graphs
- Pose guestions for others about their data

End of term expectations for Maths - Year 2 Summer Term

Number

Number and place value

- Count in steps of 2,3 and 5 from 0, and in tens from any number, forward and backward
- Recognise the place-value of each digit in a two-digit number (tens and ones)
- Compare and order numbers from 0 to 100; use <, > and = signs
- Read and write numbers to 100 in numerals and words
- Use place value and number facts to solve problems

Addition and subtraction

- Solve problems with addition and subtraction using concrete objects, pictures and mentally with up to two 2-digit numbers and 3 1-digit numbers
- Apply mental and written methods
- Recall addition and subtraction number facts to 20 and use related facts to 100
- Know that addition can be done in any order and that subtraction cannot
- Recognise the inverse of addition and subtraction problems and use to check calculations and solve missing number problems
 e.g. 14-6=8 check using 8+6=14, 2□ =5, check using 20□=


Multiplication and division

- Recognise odd/even numbers
- Recall multiplication and division facts for the 2, 5 and 10 times tables
- Record using x, ÷ and = signs
- Know that multiplication can be done in any order but that division cannot
- Solve problems using materials, repeated addition, arrays and mental methods, including in problems in contexts

4 8

Fractions

 Recognise, find, name and write fractions ¼ , 2/4, ¾ and ⅓ of a length, shape or number



• Write simple fractions, e.g. ½ of 6 = 3 and to recognise equivalence of ½ and 2/4

Measurement

- Choose and use appropriate standard units; m/cm, kg/g, I/ml and °C
- Compare and order length, mass, volume/capacity and record results >, < and =
- Recognise and use symbols pounds (£) and pence (p) and combine amounts to make a
 particular value
- Find different combinations of coins to make the same amount
- Solve simple problems involving adding and subtracting money in a practical context, including giving change
- Compare and sequence intervals of time
- Tell the time to five minutes, including quarter past/to and draw hands on a clock to show these
- Know the number of minutes in an hour and hours in a day





Geometry

Properties of Shape

- Identify and describe the properties of 2-D and 3-D shapes, including number of sides, vertices (corners) and faces
- Find a line of symmetry on a 2-D shape
- Compare and sort 2-D and 3-D shapes and everyday objects

Position and Direction

- Order and arrange objects in patterns and sequences
- Use mathematical vocabulary to describe position, direction and movement, including in a straight line and rotation as turn in term of right angles for quarter, half and three-quarter turns (clockwise and anti-clockwise)

Statistics

 Interpret and construct simple pictograms, tally charts, block diagrams and simple tables



- Ask and answer questions by counting the number of objects in each category and sorting the categories by quantity
- Ask and answer questions about totalling and comparing data